

# Goals of this program....

- To give you basic instruction on how to operate an automobile safely and effectively.
- To make this an enjoyable, hassle free, educational experience

# **Grading Procedures**

State requirements:

Each student will be awarded a "certificate of completion" by passing the classroom and driving portion and completing the following state requirements:

<u>Classroom:</u> On time & present for all sessions

**Driving:** 6 clock hours

- Must have your permit for one year!
- You will turn in your DRIVING LOG to your instructor OR you can submit it to Canvas.
- There are no paper certificates anymore.

- You have repeated problems/mistakes in the car.
- You forget your permit If you forget it twice...you drive with the DOT.
- you lose your certificate. Will also cost you \$20 for a replacement.
- You are on your phone in the backseat. Remember, observation is critical!
- Driving log, and Bk Seat driver act MUST be completed!

- CLASS TIMES: June 7th and June 28th
- Meet link will be sent out a few days before the 28th

## **Driving Sign Up**

- Most are signed up for 5 drives. Everyone can sign up for 6<sup>th</sup> lesson today. How to sign up for driving lessons.....
- Any other issues? Should have a partner for each drive!
- No certificate until full payment.
- If you are feeling ill, test positive for COVID or have been exposed to someone who tested positive, <u>PLEASE TEXT/CALL ME IMMEDIATELY</u> (319-573-6378)
  - I need to tell the instructor and the other driver that we may be changing the lesson
  - Any changes to the schedule will impact the instructor and other student!
  - Please have a mask with you for these reasons.
- No ipods, mp3 players! Cell phones must be off while driving. Can call a parent if necessary while riding. No flip/flops or sandals. Sunglasses are ok later on.

### Where do we meet, etc?

- Meet in back of the school by the tennis courts. Cars will be in the back PE lot by the tennis courts
- If you don't show up for a drive, it will cost \$35.00 to reschedule. BE 5 MINUTES EARLY
- Schedule is very full! More lessons will be added
- We have specific lessons and skills we TRY to do each lesson
  - Construction and driver skill and experience will change that.
  - Switch every half-hour.

Please log in at <u>www.safedriversed.com</u> to see if you are signed up for all 6 drives. Text me at 319-573-6378 if you forgot your UN or PW

The following need one or multiple driving times:

Ahmed(3), Asbe (1), Barrios-Lopez (1) Burgess(2), Caton (2), Ginther (4), Gray (1), Lowder (1), K. McVey (1), Miller (1), O'Brien (4), E. Viers (6), G. Viers (6) Yoder (3)

Please pay your final balance and sign up for your driving times!

#### Misc.

- Please take care of the final payment this week if possible.
- Drive Logs..... Any questions? Try the <u>Road Ready App</u>

# **Driving Log**

- Any type of driving is fine.
- Should add up to five hours.
- Send me a photo at 319-573-6378 when you are finished.



# Safe Driver Driver's Education Driving Log

Students must drive 5 hours outside of the driving time with our instructors.

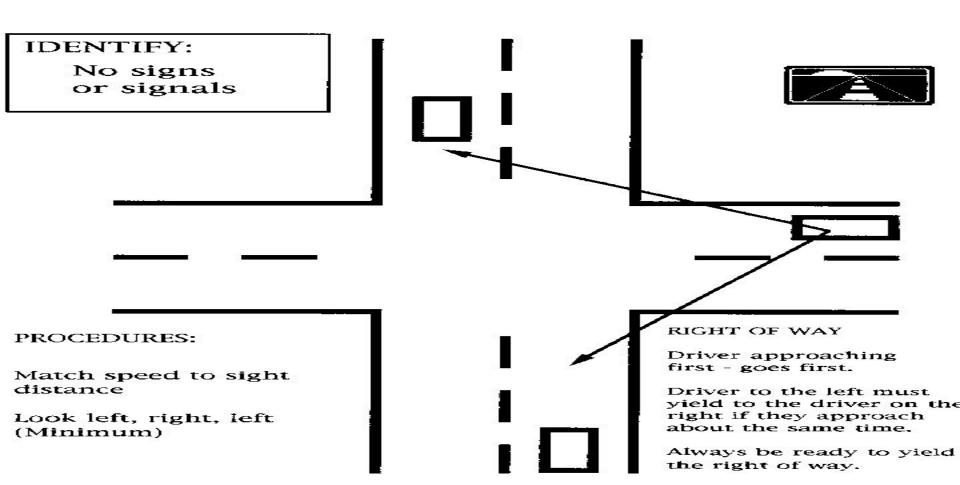
DATE	Time driven & Running Total	Weather Conditions	Type of Road: Gravel, city street, interstate	Notes: How did it go? What should you work on?
			8	
			8	
			8	
		J.O.	8	
			8	
			8	
			8	
			9	
			9	
	*		8	
			8	
			8	
	*	*	1	
	*	*	1	
	1		18	1

## Some Teen Driving Advice

- Please type what you learn from the video in chat.
- What type of driver will you be?
- What questions do you have about drivers ed?
   Please post those in chat

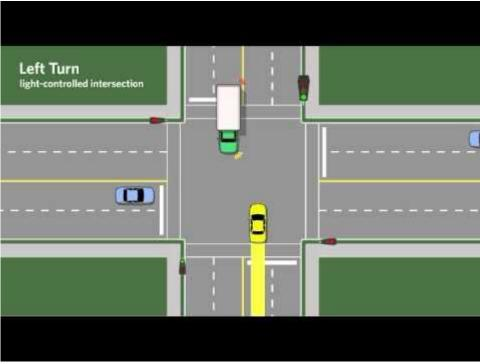


#### I. UNCONTROLLED INTERSECTION

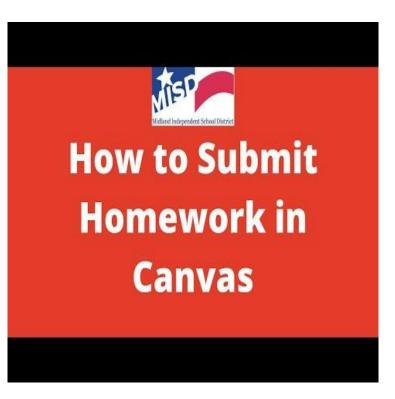


# Unprotected & Protected Left Turns





# **Grading Procedures**



- Students can sign up for their account at https://canvas.instructure.com/register
- Click on "I'm a Student" The Join Code is: JLF4EP
  In the box labeled Full Name, please type your first and last name.
- 3. In the box that is labeled **Username**, please create a unique username that you will use each time you log in. *IMPORTANT: Each time you log in, Canvas will ask you for your email address. In reality, it wants the username that was originally used to set up the account. PLEASE REMEMBER YOUR USERNAME AND PASSWORD. I cannot reset passwords. Please DO NOT create multiple accounts!*
- Agree to acceptable Use Policy and click on "Enroll in Course"
- 6. Click on "Dashboard" or "Go To Course" Click on MODULES...do all modules in order!
- 6. Students should then check their email to see if Canvas is asking them to complete any other requirements to fully enroll in the course.
  - When you get to the midterm/final, please text Mr. Rolwes and he will send you the password for the midterm/final.

# Teen Driving

Please read this <u>brief article</u> and watch the 3:00 minute video. According to this article, why is driving such a huge safety concern for teenagers?

Driving is the 2nd leading cause of death for people in your age group. Please read the CDC Article and discuss what you learned from this article and what you can do to make sure you develop into a safe driver.

When you are finished, please put your thoughts on the <u>PADLET</u>